


ADVERTISING GUIDELINES

DISPLAY AD SIZES

Spread

Trim: 16.75" x 10.875" Pull Bleed to: 17" x 11.125"




2/3 Vertical (Bleed)

Trim: 5" x 10.875" Pull Bleed to: 5.25" x 11.125"




1/3 Vertical (Bleed)

Trim: 2.75" x 10.875 Pull Bleed to: 3" x 11.125"



Full Page

Trim: 8.375" x 10.875" Pull Bleed to: 8.625" x 11.125"




1/2 Vertical (Bleed)

Trim: 4" x 10.875" Pull Bleed to: 4.25" x 11.125"



1/3 Square (Non-Bleed)

4.625" x 4.625



DISPLAY AD MATERIALS GUIDELINES

- High-resolution, press-ready PDF files preferred. EPS, JPG, and flattened TIFF files also accepted.
- Document must be built to the correct size.
- Color mode must be CMYK; no spot or Pantone colors.
- All image files must be updated and embedded, and have an effective resolution of 300 ppi or greater.
- Include your company name in the file name.

SENDING INSERTION INFORMATION

Please include:

- Name of the ad file being sent.
- Contact information of the person responsible for the production of the ad.

Pickups:

- Submit in writing.
- Include issue date/cover.

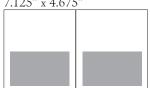
Billboard

Trim: 16.75" x 5.375"



1/2 Horizontal (Non-Bleed)

7.125" x 4.675

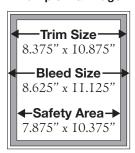


1/4 Vertical (Non-Bleed)

3.5" x 4.675



Example: Full Page



PLEASE NOTE

TRIM

Final, cropped size of your ad.

BLEED

Add .125" to all sides of your Trim size.

SAFETY

Subtract .25" from Trim size. All type and logos should be within the Safety area.

Make sure crop marks are offset by at least .125".

SEND AD VIA EMAIL

Send collected, stuffed files by email to: coor@cowboysindians.com

SEND AD VIA THIRD PARTY TRANSFER

Files over 10MB may be sent via third party transfer website, c/o: coor@cowboysindians.com

SEND AD VIA MAIL

Send your CD or disk along with a SWOP proof to:

Cowboys & Indians

Keely Junot

6688 N. Central Expressway, Suite 650

Dallas, TX 75206

COWBOYS/INDIANS

THE PREMIER MAGAZINE OF THE WEST